GENERAL DIMENSIONS



Distributed by: Custom Equipment Company 866-333-0728 sales@custommhs.com www.custommhs.com



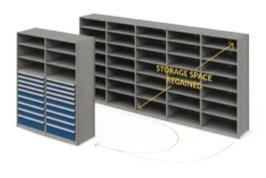
NOTE: Popular dimensions are shown in red.


RECLAIM EXISTING SPACE

Instead of building an addition, use high-density storage and optimize the investment you made in your original space.

Ask our expert consultants for a comprehensive analysis of your potential savings.





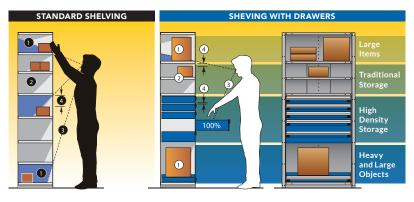


CURRENT SITUATION

- 1 Top and bottom shelves are not properly filled, nor accessible.
- 2 Back of shelves are poorly lit and visibile.
- 3 Visibility of various items is hampered by the shelves.
- 4 Vast amount of unused space between shelves.

RESULT

Arduous management and location of your inventory.



OUR RECOMMANDATIONS

- Widely spaced shelves for the storage of larger items.
- Close-set shelves positioned at eye-level.
- 3 Easily locate objects in a drawer that open's at 100%.
- 4 Optimized use of space based on the sizes of it's stored items.

RESULT

Easier management of your inventory based on an organized storage method.

PRECONFIGURED MODELS

SHELVING WITH MODULAR DRAWERS

Some of our most popular shelving units with drawers are shown below.

- The preconfigured models in this section include welded closed uprights and hook-on mounting brackets for Spider® shelving for quick and easy assembly
- Additional accessories available: utility panels, plastic bin panels, finishing panels, shelf dividers, doors, etc., see pages 83-90
- To order an add-on unit, add <u>A</u> to the product number



IMPORTANT

Drawer compartments are included in all models.

See number of compartments and proposed layouts in the chart below



To order drawers without compartments, replace the last two digits of the model number with the next even number up.

e.g., R5SEC-7518**01** with R5SEC-7518**02** without

NUMBER OF COMPARTMENTS (LAYOUT CODE)

3"H TO 5"H	6"H TO 8"H	9"H AND HIGHER
24 (0518)	8 (0304)	6 (0203)
30 (0524)	12 (0308)	9 (0206)
18 (0512)	12 (0308)	6 (0203)
30 (0524)	12 (0308)	8 (0304)
32 (0724)	10 (0405)	8 (0304)
40 (0732)	15 (0410)	8 (0304)
	24 (0518) 30 (0524) 18 (0512) 30 (0524) 32 (0724)	24 (0518) 8 (0304) 30 (0524) 12 (0308) 18 (0512) 12 (0308) 30 (0524) 12 (0308) 32 (0724) 10 (0405)

NOTE: For interior drawer dimensions, see pages 206-208



Shelving units with drawers must be anchored to the ground (anchoring kit included).

SHELVING WITH 18"H, 24"H, 36"H AND 48"H BANKS OF MODULAR DRAWERS

SHELVING WITH 18"H BANK OF MODULAR DRAWERS

- 4 drawers:
 - 3 drawers, 4"H
 - 1 drawer, 6"H
- 75"H (5 shelves) or 87"H (6 shelves) shelving

W×D	75"H	87"H
36"×18"	R5SEC-751801_	R5SEC-871801_
36"×24"	R5SEE-751801_	R5SEE-871801_
42"×18"	R5SGC-751801_	R5SGC-871801_
42"×24"	R5SGE-751801_	R5SGE-871801_
48"×18"	R5SHC-751801_	R5SHC-871801_
48"×24"	R5SHE-751801_	R5SHE-871801_

R5SEE-871801

SHELVING WITH 24" OF MODULAR DRAWERS



- 5 drawers:
 - 3 drawers, 4"H
 - 2 drawers, 6"H
- 75"H (5 shelves) or 87"H (6 shelves) shelving

$W \times D$	75"H	87"H
36"×18"	R5SEC-752401_	R5SEC-872401_
36"×24"	R5SEE-752401_	R5SEE-872401_
42"×18"	R5SGC-752401_	R5SGC-872401_
42"×24"	R5SGE-752401_	R5SGE-872401_
48"×18"	R5SHC-752401_	R5SHC-872401_
48"×24"	R5SHE-752401_	R5SHE-872401_

R5SEE-872401

SHELVING WITH 36"H BANK OF MODULAR DRAWERS



- 7 drawers:
- 3 drawers, 4"H
- 4 drawers, 6"H
- 75"H (5 shelves)

or 87"H (6 shelves) shelving w×D 75"H 87"

$W \times D$	75"H	87"H
36"×18"	R5SEC-753601_	R5SEC-873601_
36"×24"	R5SEE-753601_	R5SEE-873601_
42"×18"	R5SGC-753601_	R5SGC-873601_
42"×24"	R5SGE-753601_	R5SGE-873601_
48"×18"	R5SHC-753601_	R5SHC-873601_
48"×24"	R5SHE-753601_	R5SHE-873601_

R5SEE-873601



- 7 drawers:
- 4 drawers, 4"H
- 2 drawers, 6"H
- 1 drawer, 8"H
- 75"H (5 shelves) or 87"H (6 shelves) shelving

W×D	75"H	87"H
36"×18"	R5SEC-753603_	R5SEC-873603_
36"×24"	R5SEE-753603_	R5SEE-873603_
42"×18"	R5SGC-753603_	R5SGC-873603_
42"×24"	R5SGE-753603_	R5SGE-873603_
48"×18"	R5SHC-753603_	R5SHC-873603_
48"×24"	R5SHE-753603_	R5SHE-873603_

R5SEE-873603

PRECONFIGURED MODELS

SHELVING WITH 48"H BANK OF MODULAR DRAWERS



- 8 drawers:
 - 8 drawers, 6"H
- 75"H (4 shelves) or 87"H (5 shelves) shelving

W×D	75"H	87"H
36"×18"	R5SEC-754801_	R5SEC-874801_
36"×24"	R5SEE-754801_	R5SEE-874801_
42"×18"	R5SGC-754801_	R5SGC-874801_
42"×24"	R5SGE-754801_	R5SGE-874801_
48"×18"	R5SHC-754801_	R5SHC-874801_
48"×24"	R5SHE-754801_	R5SHE-874801_



- 9 drawers:
- 4 drawers, 4"H
- 4 drawers, 6"H
- 1 drawer, 8"H
- 75"H (4 shelves) or 87"H (5 shelves) shelving

W×D	75"H	87"H
36"×18"	R5SEC-754803_	R5SEC-874803_
36"×24"	R5SEE-754803_	R5SEE-874803_
42"×18"	R5SGC-754803_	R5SGC-874803_
42"×24"	R5SGE-754803_	R5SGE-874803_
48"×18"	R5SHC-754803_	R5SHC-874803_
48"×24"	R5SHE-754803_	R5SHE-874803_



• 10 drawers:

- 6 drawers, 4"H
- 4 drawers, 6"H
- 75"H (4 shelves) or 87"H (5 shelves) shelving

W×D	75"H	87"H
36"×18"	R5SEC-754805_	R5SEC-874805_
36"×24"	R5SEE-754805_	R5SEE-874805_
42"×18"	R5SGC-754805_	R5SGC-874805_
42"×24"	R5SGE-754805_	R5SGE-874805_
48"×18"	R5SHC-754805_	R5SHC-874805_
48"×24"	R5SHE-754805_	R5SHE-874805_



• 11 drawers:

- 4 drawers, 3"H
- 3 drawers, 4"H
- 4 drawers, 6"H
- 75"H (4 shelves) or 87"H (5 shelves) shelving

W×D	75"H	87"H
36"×18"	R5SEC-754807_	R5SEC-874807_
36"×24"	R5SEE-754807_	R5SEE-874807_
42"×18"	R5SGC-754807_	R5SGC-874807_
42"×24"	R5SGE-754807_	R5SGE-874807_
48"×18"	R5SHC-754807_	R5SHC-874807_
48"×24"	R5SHE-754807_	R5SHE-874807_



• 7 drawers:

- 2 drawers, 3"H
- 3 drawers, 4"H
- 2 drawers, 6"H
- 1 front-access roll-out shelf
- 75"H (4 shelves) or 87"H (5 shelves) shelving

W×D	75"H	87"H
36"×18"	R5SEC-754809_	R5SEC-874809_
36"×24"	R5SEE-754809_	R5SEE-874809_
42"×18"	R5SGC-754809_	R5SGC-874809_
42"×24"	R5SGE-754809_	R5SGE-874809_
48"×18"	R5SHC-754809_	R5SHC-874809_
48"×24"	R5SHE-754809_	R5SHE-874809_

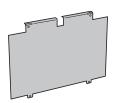




DIVIDERS

SHELF DIVIDER **SH50** PARTIAL DIVIDER SH52

Ty

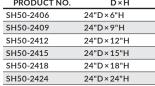


- The dividers are installed by inserting into other dividers
- Two nylon clips are provided with each divider
- Sizes given are nominal dimensions (c/c shelves)
- · Painted steel

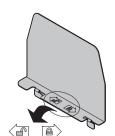
PRODUCT NO.	D×H
SH50-1206	12"D×6"H
SH50-1209	12"D×9"H
SH50-1212	12"D×12"H
SH50-1215	12"D×15"H
SH50-1218	12"D×18"H
SH50-1506	15"D×6"H
SH50-1512	15"D×12"H
SH50-1806	18"D×6"H
SH50-1809	18"D×9"H
SH50-1812	18"D×12"H
SH50-1815	18"D×15"H
SH50-1818	18"D×18"H
SH50-1824	18"D×24"H

PRODUCT NO.	D×H
SH50-2406	24"D×6"H
SH50-2409	24"D×9"H
SH50-2412	24"D×12"H
SH50-2415	24"D×15"H
SH50-2418	24"D×18"H
SH50-2424	24"D×24"H

DIVIDERS FOR X-F	RAY STORAGE
PRODUCT NO.	D×H
SH50-1816	18"D×16"H
SH50-1820	18"D×20"H



PRODUCT NO.	D×H
SH50-1816	18"D×16"H
SH50-1820	18"D×20"H



Includes pictograms for easy installation

- Unique patented design for easy position changes
- Height: 51/2"
- Easy tool-free installation

PRODUCT NO.	DEPTH	FOR SHELVES
SH52-1206	71/8"D	12"D
SH52-1506	101/8"D	15"D
SH52-1806	131/8"D	18"D
SH52-2406	191/8"D	24"D



NOTE: Other sizes are available. Contact your customer service representative for more information.



SH56



- Sold in pairs
 - ¼"dia. stainless steel rod
 - Includes a 90° bend at one end to keep it
 - Superior rigidity to the plastic rods often found on the market for this type of application
 - Excellent corrosion and chemical resistance

PRODUCT NO.	HEIGHT
SH56-72	72"
SH56-84	84"
SH56-96	96"









SRP0410

LABEL HOLDERS

MAGNETIC LABEL HOLDER

• Magnetic plastic

• Comes in 6" lengths and can be cut to desired length with scissors or a knife

PRODUCT NO.	W×H	
SH82-600	6"×1"	

For use with paper labels (not included). Label must be %" high.

SELF-ADHESIVE LABEL HOLDER Attaches with a self-adhesive strip

SH81



SH82

•	Full-width label holder for use with
	paper labels

PRODUCT NO.	W×H	
SH81-36	36"×1"	
SH81-42	42"×1"	
SH81-48	48"×1"	

NOTE: Paper labels (not included).

ASSEMBLY AND SECURITY RECOMMENDATIONS

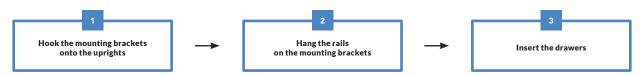
STACKING BRACKETS

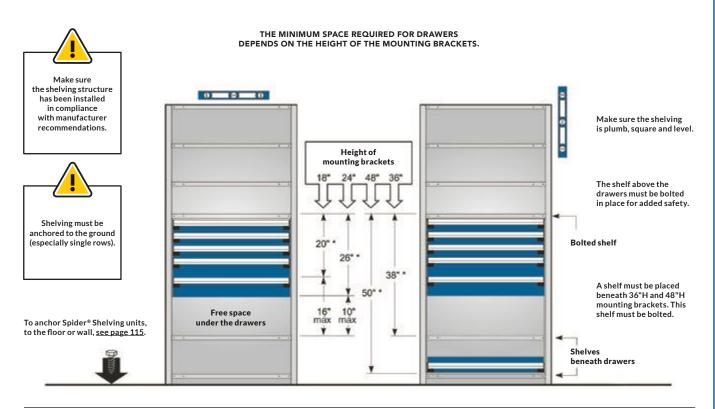
Two sets of mounting brackets can be stacked if a shelf is installed between the two banks of drawers, e.g., 36"H + 18"H.



ASSEMBLY

Assemble with standard tools in three easy steps:





NOTE: * Subtract $^{1}\!/_{2}$ " for shelving with $1^{1}\!/_{2}$ " adjustable shelves (c/c).