For More Information: 866-333-0728





ROTATOR

ELFRA/ELFSRA - ELFR/ELFSR SELFRA/SELFSRA - SELFR/SELFSR



ADJUSTABLE BOX HOLDERS

NON-ADJUSTABLE BOX HOLDERS

MULTIPURPOSE CARRIAGE



Rotator - lift and rotate boxes and crates

The rotator has two main purposes: to empty boxes and crates; and to improve the workplace ergonomics.

To empty a box, the 360° rotate function enables a complete emptying of the content. The rotator can be adjusted to your specific box dimensions and it can be equipped with a chute to carefully transfer items from one container to another.

This eliminates the need for manual and physical material handling, which greatly improves workplace efficiency. To improve ergonomics, the rotator is ideal for creating ergonomically correct working positions for your employees. The lift and rotate function enables the workers to access the contents easily in a proper working height, without having to bend down in awkward positions.

No matter a heavy or light load, repetitive physical manual

processes come with high risks of strain-related injuries. By ensuring a proper working height, you can reduce the risk greatly, while also improving efficiency.

The rotator works well in all types of industries, and if you have special needs we will customise it to match your specific situation 100%.



Rotator with adjustable box holders (ELFRA/SELFRA - ELFSRA/SELFSRA)

Do you have boxes and crates in different sizes and dimensions? Then the rotator with adjustable box holders is the right choice for you.

The rotator is equipped with a small handle on the side, which is used to manually adjust the width between the box holders to match the dimensions of a given container.

This way you can use one machine to lift and rotate different containers.

The rotator can lift 2200 lbs. Also when rotating beyond 90°. Clamps are necessary when rotating beyond 60°.

We use a special oil for all products, which is tested in cold atmospheres down to at least -10 degrees C.

Rotator with non-adjustable box holders (ELFR/SELFR + ELFSR/SELFSR)

If you handle standard sized boxes or crates, you need the rotator with non-adjustable box holders.

The rotator is constructed to handle standard containers, which it can lift and rotate to either empty or to a proper working height.

Depending on your given work situation and the load of the containers, you will need one or two sets of box holders to ensure safe and efficient material handling. **With loads above 1100 lbs, two sets are necessary.**

The rotator can lift 2200 lbs. Also when rotating beyond 90°.

STANDARD FEATURES

Electric


- ✓ Hand brake
- ✓ Remote control
- ✓ Foot protector

Fully powered

- ✓ Automatic hand brake
- ✓ Remote control
- ✓ Foot protector

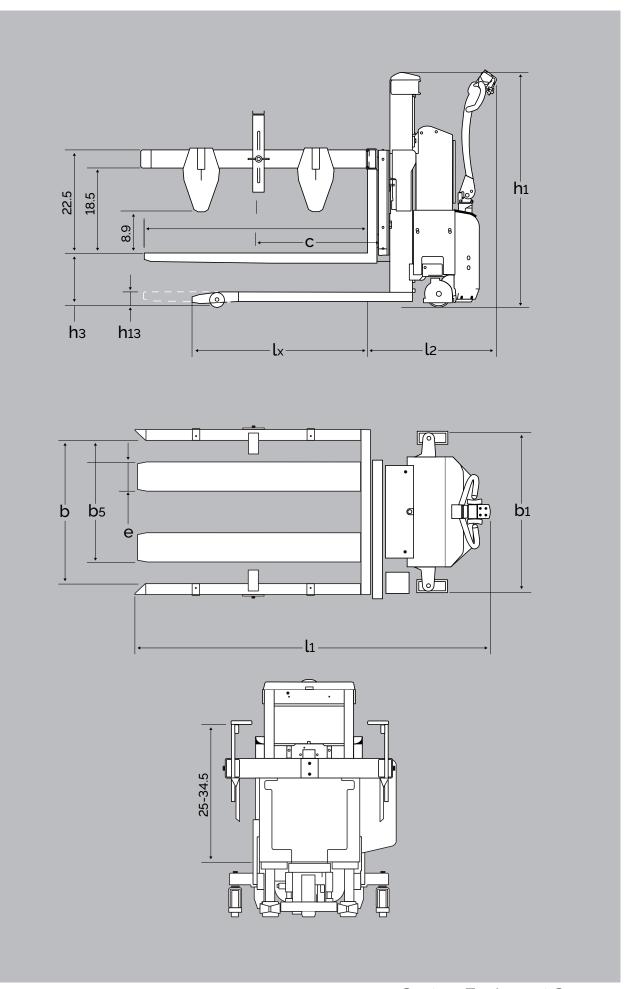


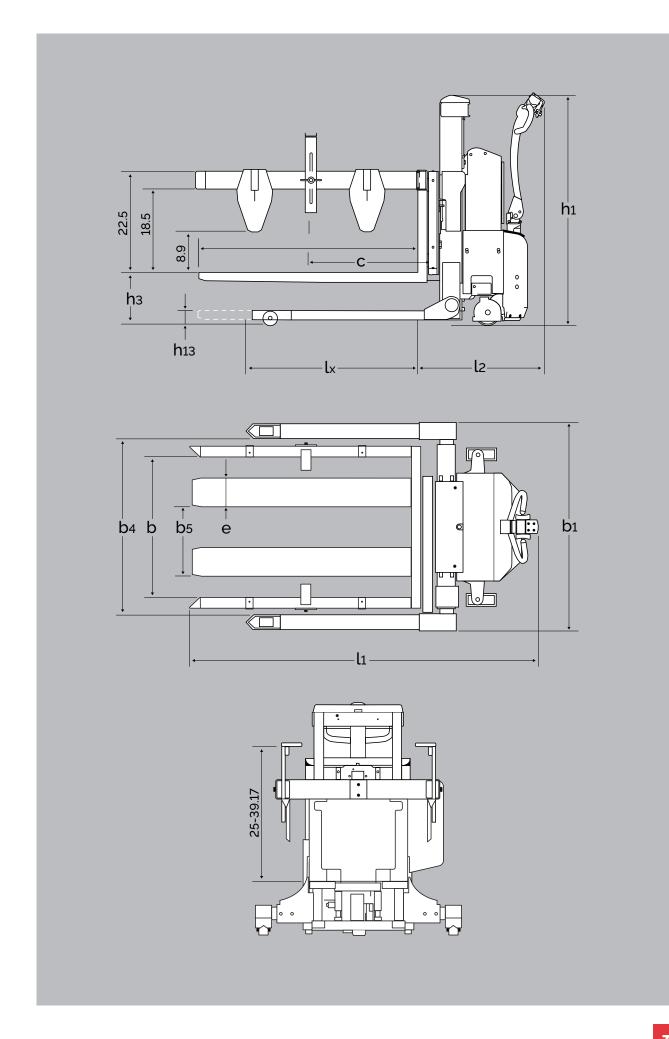




and a valuable solution in all sorts of material handling situations. Some of our customers include:

- Bakeries to handle large batches of dough in bakeries without manual efforts.
- **Repackaging** to efficiently pour oilseeds into an industrial blender.
- Postal office to empty large postal cages onto sorting tables without manual efforts
- Mirror company to ensure safe and ergonomic access to fragile mirrors in manufacturing.
- Automobile industry to pour and transfer small components between different containers in a smart and time-efficient way.
- Food Industry/repacking candy to empty big bins of candy into hoppers to repack contents into smaller bags.
- Pharmaceutical to empty dry ice onto medicine.





	ELFRA	ELFRA	ELFRA	ELFRA	ELFRA
	SELFRA	SELFRA	SELFRA	SELFRA	SELFRA
PRODUCT	ELFSRA	ELFSRA	ELFSRA	ELFSRA	ELFSRA
(measured in inch)	SELFSRA	SELFSRA	SELFSRA	SELFSRA	SELFSRA

ROTATOR WITH ADJUSTABLE BOX HOLDERS

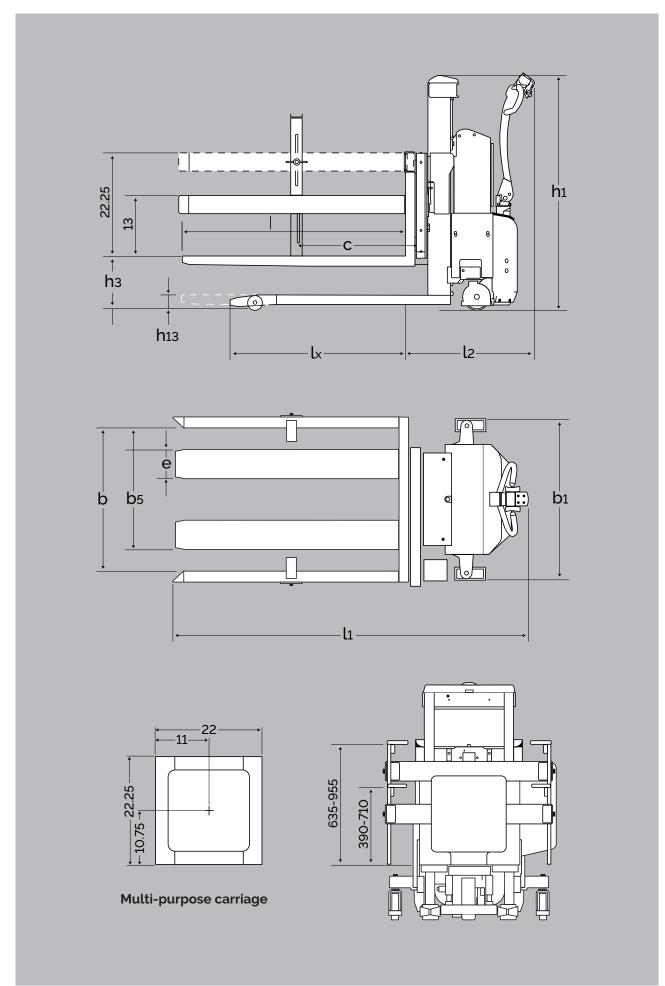
		ROTATOR WITE	1 ADJUSTABLE E	SOX HOLDERS				
Capacity i lbs		2200 lbs*	2200 lbs*	2200 lbs*	2200 lbs*	2200 lbs*		
Lifting height	h ₃	36	47	55	63	75		
For length	ι	49.25	49.25	49.25	49.25	49.25		
Overall height	h ₁	52.5	60	68	76	88		
Overall width	b ₁	36.75, 35 (ELFRA / SELFRA distance between steering wheels 33.5 inch) / 6.5 +b4						
Witdth between legs	b ₄		12.4, 17.1 / 33.5-37, 37-44.25, 44.25-51.5, 49-56**					
Fork span	b ₅		22, 27					
Length without forks	l ₂		23.25, 23,85 / 23,25, 27.7					
Overall length with 49.25 forks	l ₁		79, 77 / 79, 77					
Lowered height, forks	h ₁₃	3.25, 3.5/3.25, 3.5	3.25, 3.5/3.25, 3.5					
Load centre	С	1/2						
Fork width	е		6.5					
Run-in length	l _×		41					
Gangway (pallet 47 x 31.5)	A _{st}	90***, 86.5*** / 90***, 86.5***						
Turning angle of wheels		180°, 210° / 180°, 210°						
Motor		SELFRA / SELFSRA 1,2 kW 24 V speed control electronically variable						
Driving speed with/without load		SELFRA / SELFSRA below 19.5" lift: 3.2/3.4 mph, over 19.5" lift: 1.8/2.4 mph				.4 mph		
Pump motor		1,1 kW - 12 V / 1,2 kW - 24 V						
Lifting speed with/without load		ELFRA / ELFSRA 2"/2.75" per sec, SELFRA / SELFSRA 2.75"/4.75" per sec						
Lowering speed with/without load		ELFRA	/ ELFSRA 4.75"/2.75	" per sec, SELFRA / S	SELFSRA 4.75"/2.75"	per sec		
Max torque				700 Nm				
Tilt function		360° (with one adjustable stop in every side) (Standard 45° to every side)						
Tilt area		Forks 16-35.5 (h ₃)						
Tilt time (0-180°)		Minimum 30 sec (adjustable)						
Electric motor for tilt function		ELFRA / ELFSRA 12 V - 24 A SELFRA / SELFSR 24 V - 12 A						
Motor specifications		0,2 kW, 3000 r/m Permanent magnet motor, IP 44, class F. Gear 1:228						
Operation		Not continuously (S2=10 min)						
(Vaight in the (without batton))				884, 1169/ 1071, 1301 lbs	902, 1186/ 1034, 13,19 lbs			
Adjustable box holders with/ without clamps (optional extra)	b		box holders can be with clamps can hold	•				

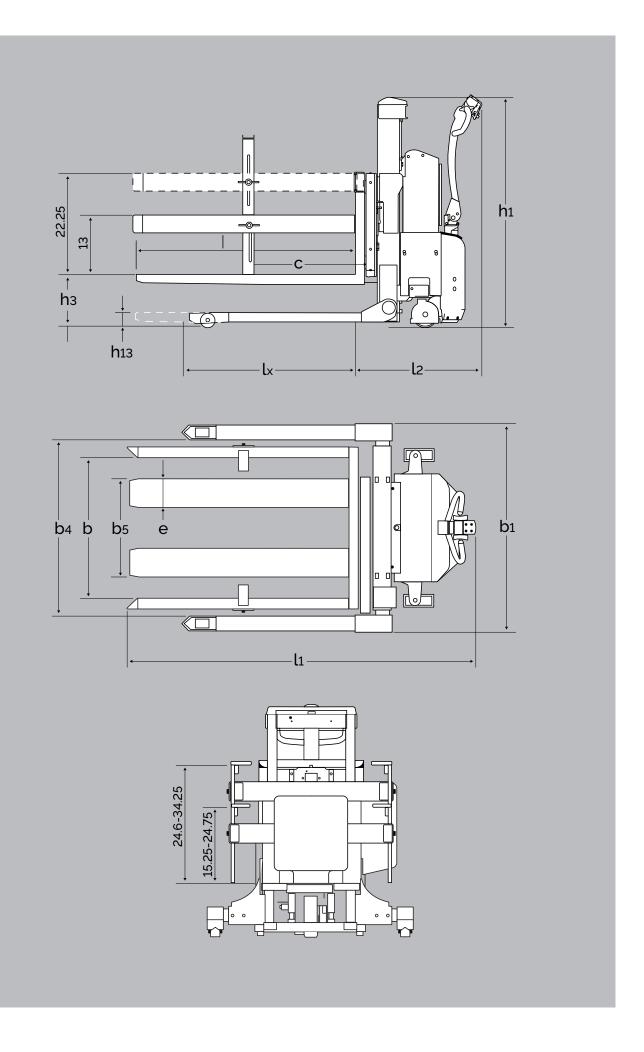
Maximum 2200 lbs when the load center is maximum 3.15" from the rotation centre.

The load capacity that can be tilted is reduced, the larger the distance is between load centre of the load and rotation centre.

^{**} Width between straddle legs of more than 51.5", max. capacity 1760 lbs.

Tests show that 67" is enough (on straddle model it depends on width between the straddle legs).





	ELFR	ELFR	ELFR	ELFR	ELFR
	SELFR	SELFR	SELFR	SELFR	SELFR
PRODUCT	ELFSR	ELFSR	ELFSR	ELFSR	ELFSR
(measured in inch)	SELFSR	SELFSR	SELFSR	SELFSR	SELFSR

ROTATOR WITH NON-ADJUSTABLE BOX HOLDERS

		2225 " +	2206 " +	2225 " +	2225 " +	2265 " +	
Capacity i lbs		2200 lbs*	2200 lbs*	2200 lbs*	2200 lbs*	2200 lbs*	
Lifting height	h ₃	36	47	55	63	75	
For length	ι	49.25	49.25	49.25	49.25	49.25	
Overall height	h ₁	52.5	60	68	76	88	
Overall width	b ₁	36.75, 3	36.75, 35 (ELFR / SELFR distance between steering wheels 33.5 inch) / 6.5 +b4				
Witdth between legs	b ₄		12.4, 17.1 / 33.5-37, 37-44.25, 44.25-51.5, 49-56**				
Fork span	b ₅	22, 27					
Length without forks	l ₂	23.25, 23.85 / 23.25, 27.7					
Overall length with 49.25 forks	l ₁	79, 77 / 79, 77					
Lowered height, forks	h ₁₃	3.25, 3.5/3.25, 3.5	3.25, 3.5/3.25, 3.5				
Load centre	С			1/2			
Fork width	е	6.5					
Run-in length	l _×	41					
Gangway (pallet 47 x 31.5)	A _{st}	90***, 86.5*** / 90***, 86.5***					
Turning angle of wheels		180°, 210° / 180°, 210°					
Motor		SELFR / SELFSR 1,2 kW 24 V speed control electronically variable			le		
Driving speed with/without load SELFR / SELFSR below 19.5" lift: 3.2/3.4 mph, over 19.5" lift: 1.8/2.4			mph				
Pump motor	1,1 kW - 12 V / 1,2 kW - 24 V						
Lifting speed with/without load ELFR /			R / ELFSR 2"/2.75" per sec, SELFR / SELFSR 2.75"/4.75" per sec				
Lowering speed with/without load		ELF	R / ELFSR 4.75"/2.75	" per sec, SELFR / SE	LFSR 4.75"/2.75" per	sec	
Max torque				700 Nm			
Tilt function 360° (with one adjustable stop in every side) (Standard 45° to ever			tandard 45° to every	side)			
Tilt area		Forks 16-35.5 (h ₃). Multi-purpose carriage 27-46.5 from floor to rotation centre					
Tilt time (0-180°)		Minimum 30 sec (adjustable)					
Electric motor for tilt function		ELFR / ELFSR 12 V - 24 A SELFR / SELFSR 24 V - 12 A					
Motor specifications		0,2 kW, 3000 r/m Permanent magnet motor, IP 44, class F. Gear 1:228			228		
Operation		Not continuously (S2=10 min)					
Weight in lbs (without battery)		820, 1105/ 953, 1237 lbs	862, 1147/ 995, 1279 lbs	875, 1160/ 1007, 1292 lbs	884, 1169/ 1071, 1301 lbs	902, 1186/ 1034, 13,19 lbs	
Box holder with/without clamps (optional extras)		For box widths of 31.5", 33.5" or 39.5" by a fork span of 22". For box widths of 39.5", 41.35" or 48" by a fork span of 27". Special arrangements for a maximum box width of 55" are possible. Box holders with clamps can hold boxes of heights between 15" and 34.25", when tilted.				ole.	

Maximum 2200 lbs when the load center is maximum 3.15" from the rotation centre.
An extra set of box holders is necessary when lifting 1100-2200 lbs

The load capacity that can be tilted is reduced, the larger the distance is between load centre of the load and rotation centre.

^{**} Width between straddle legs of more than 51.5", max. capacity 1760 lbs.

Tests show that 67" is enough (on straddle model it depends on width between the straddle legs).